

## **Overlap Myositis**

Hello! I'm Silke Schlüter.

Bad Salzuflen, Germany







### Diagnostic Odyssey:

**1990:** Diagnosed with autoimmune hepatitis & liver cirrhosis at the age of 14.

Treatment: glucocorticosteroids, azathioprine

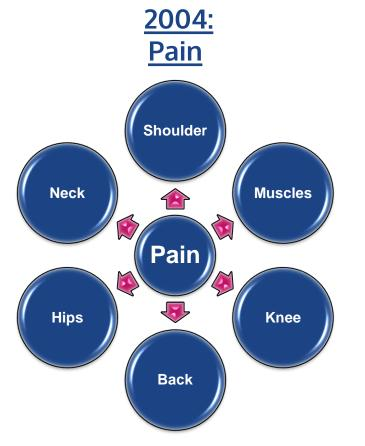
1995: Hip pain and red spots in the face – suspected diagnosis of a rheumatologist = systemic lupus erythematosus (SLE). Another rheumatologist excluded SLE in the next month.

Over the next few years, appointments with various orthopaedists, rheumatologists and neurologists due to increasing symptoms.

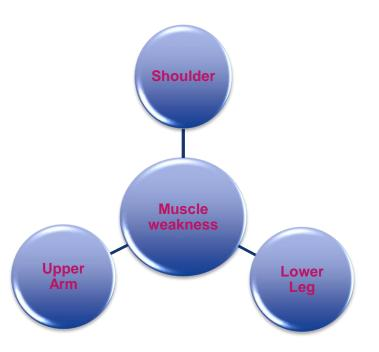




### Diagnostic Odyssey:

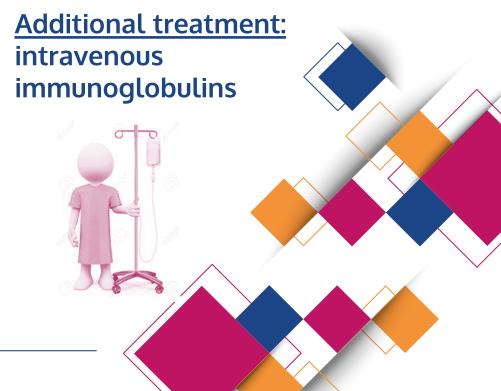


#### 2011: Muscle weakness:



#### 2012:

New suspected diagnosis after muscle biopsy: Polymyositis







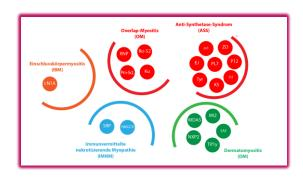
### Diagnostic Odyssey:

#### **2015**:


#### More symptoms:

- Additional muscle weakness:
  - Limb girdle, neck, tighs
- Double images
- Swallowing problems
- Shaking and twitching of the muscles
- Slurred speech
- White fingers
- Ptosis left eye
- Change of hospital
  - Additional & repeated tests











#### **Results:**

#### **Disorders:**

#### **Overlap Myositis:**

- Autoimmune hepatitis
- Myositis
- Autoimmune gastritis
- Barrett's Esophagus
- Raynaud's Syndrome
- Polyneuropathy
- Autoimmune thyreopathy
- Mixed connective tissue disease
- Myasthenia Gravis (?)
- Sjogren's syndrome

#### **Tests/Values:**

#### Positive or abnormal:

- Ro 52 & SS-A Antibody
- Acetylcholine Receptor Antibody- AChR
- Potassium Channel Antibody
- TG & TPO Antibody
- Parietal cell & LKM 1 Antibody
- Schirmer Test
- Capillary microscopy
- Nerve conduction velocity measurement (left leg, right arm & left face)
- Repetitive nerve stimulation
- Myosonography
- Esophagus barium swallow exam
- Flexible endoscopic evaluation of the swallowing act

#### **Negative:**

- CK-level & CRP
- > EMG
- > MRI

#### Not clear:

Muscle biopsy







## Living with myositis:

- Acceptance with a positive attitude every day is a new day!
- Coping with activities of daily living (meeting friends, doing housework, visits to the therapists, doctors, etc.)
- Coping with the side effects of medication
- Coping with the false expectations of the environment (one often seems "healthy")
- Allocation of resources of energy (e.g. showering OR dishwashing, etc.)
- Follow drug and non-drug therapy instructions
- Use of aids like walker, wheelchair etc.
- Pay attention to mental health
  - > Do hobbies and have fun -> if no longer as a motorcyclist, then as a passenger











## SLIDESMANIA.COM

## How can I help other patients with myositis? Seeing a purpose in my own illness.

- 2014: Start to volunteer in the German Myositis Group in the DGM
- Since 2016: Chair of the German Myositis Group
- Since 2019: Treasurer of the International Myositis Society iMyoS
- Since 2020: Federal Board member of the German Society for Neuromuscular disorders (DGM)
- Since 2021: Treasurer of the MYOSITIS NETZ e.V.
- Since 2023: ePAG at ERN ReCONNET
- Since 2023: Member of the muscle disease group at ERN-Euro NMD
- Since 2023: 2nd Chair of the German Society for Neuromuscular disorders (DGM)

#### **Activities:**

Initiating & Implementation:

Facebook & Instagram Accounts, Myositis podcasts, Explanatory myositis video, Myositis handbook for patients, Webinars Patient days, Symposia, Monthly online meetings, Charity runs

Part of:
 Myositis guidelines, Editorials, Surveys, etc.





## What I wish healthcare providers note about (overlap) myositis.

#### Living with Overlap Myositis is → like a rollercoaster ride

- Every day is a challenge. No two days are the same, with many ups and downs.
- ➤ Myositis is a rare multi-system-disease → Early diagnosis and interdisciplinary care is crucial!
- > Symptoms and overlapping diseases can change every time
- > The CK value can be NORMAL despite weakness and pain
- > Antibodies, EMG, MRI and other results may be negative
- Antibodies can appear after years
- Listen to your patients carefully and seriously!
- > Always think of myositis when making a diagnosis even if it seems very unlikely:
  - → Sometimes the clattering of hooves does not indicate horses, but zebras.



# Thanks for your attention!



Do you have any questions?

silke.schlueter@dgm.org www.dgm.org/diagnosegruppe/myositis

